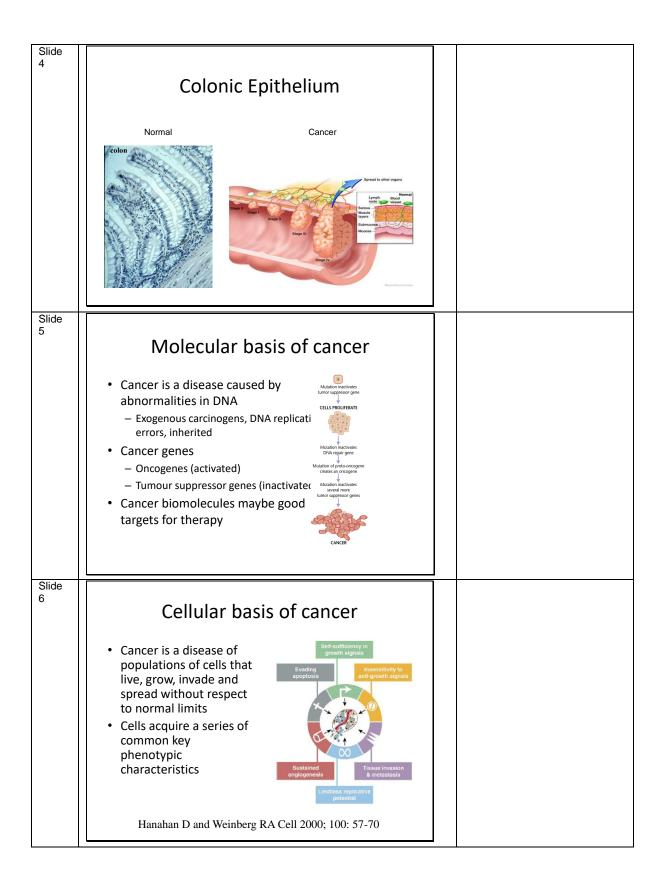
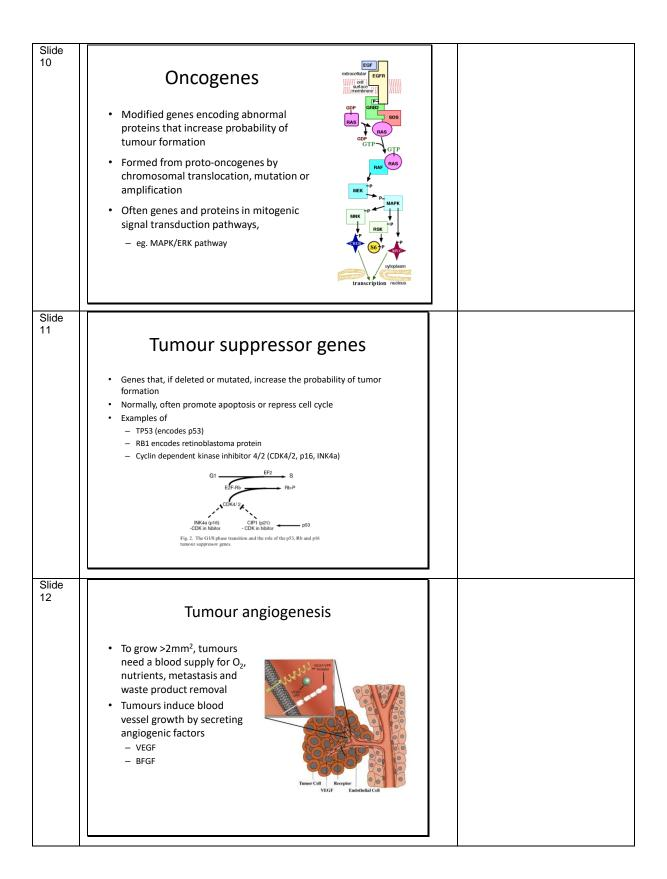
Slide 1	Targeted Cancer Therapies Mark McKeage Medical Oncology Specialist Professor in Clinical Pharmacology		
Slide			
2	 Learning goals Define cancer at different levels of biological organisation Distinguish between cytotoxic chemotherapy and targeted therapy Know the mechanisms of action, molecular targets and clinical indications of imatinib, gefitinib, trastuzumab and sunitinib From that information, be able to predict their major side-effects 		
Slide 3	 Cancer Definition- A disease of populations of cells that live, divide, invade and spread without regard to normal limits Normally, cell growth, death and location are tightly regulated in the body 		

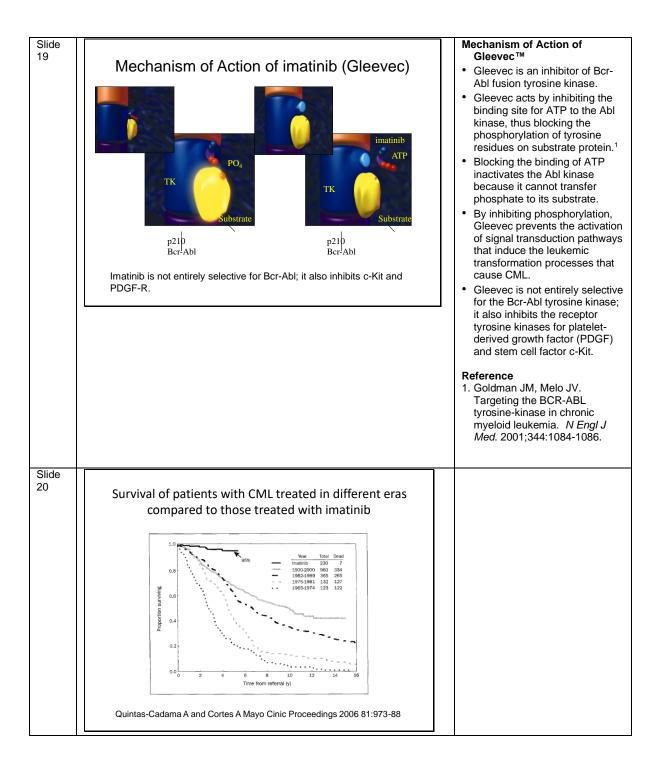


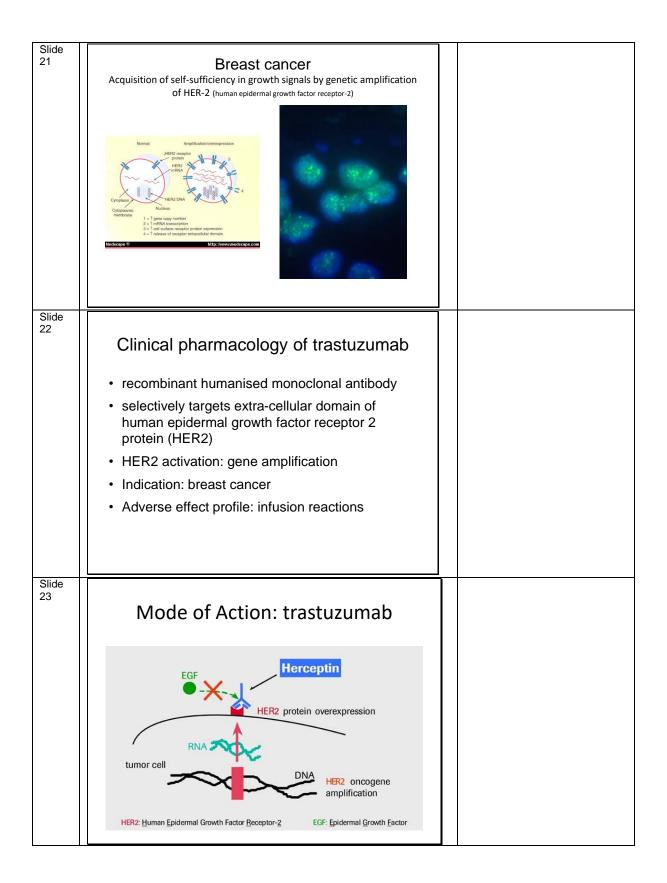
Slide 7	Pathophysiological basis of cancer	
	 Metastasis and distant effects of wide-spread disease Systemic effects of paraneoplastic syndromes 	
Slide 8	 Cancer Chemotherapy: Targets Cancer chemotherapy targets cycling cells without discriminating between normal and diseased cells Selective toxicity of cancer chemotherapy is based on higher numbers of cycling cells present in tumours relative to normal tissues Many adverse effect of cancer chemotherapy are due to the cycling of normal cells eg. alopecia, blood cytopaenias 	
Slide 9	 Cancer chemotherapy targets cycling cells Antimetabolites eg. methotrexate Inhibit DNA synthesis S-phase specific Antimicrotubule drugs eg. paclitaxel Inhibit mitotic spindle M-phase specific 	

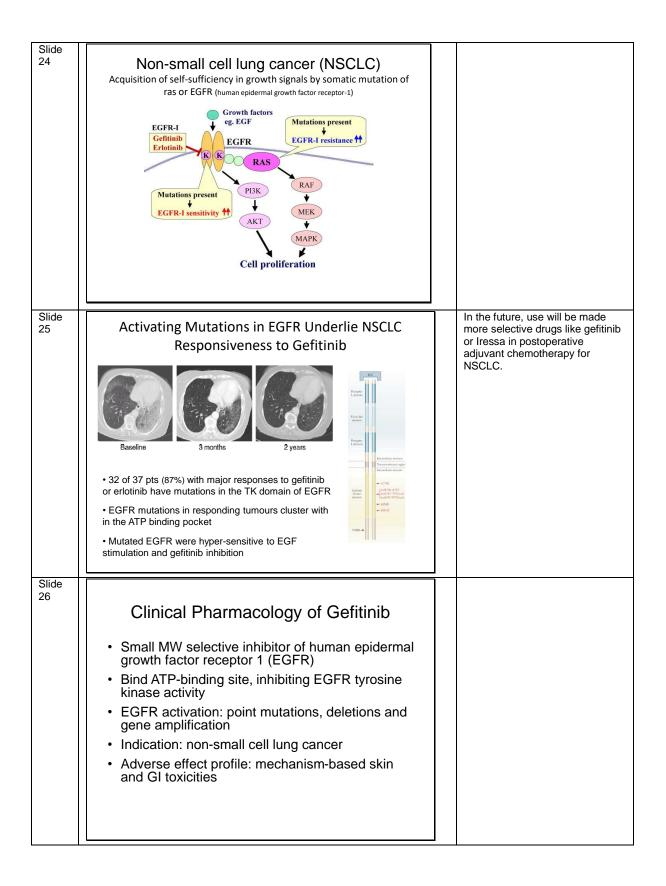


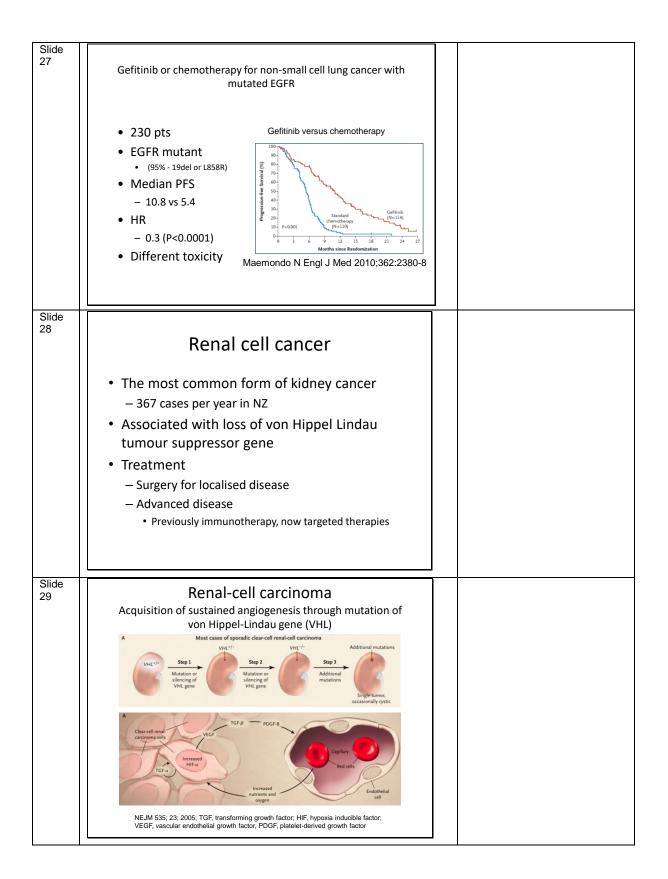
Slide 13	 Drug treatmen molecules nee and/or progres Most recent fo May be more 	ded for tumour	with specific development apy than chemo		
Slide 14	 Targeted Cancer Therapies Small Molecular drug Block specific enzymes or growth factor receptors eg, imatinib, gefitinib, sunitinib Monoclonal antibodies Bind to growth factors or their receptors eg, trastuzumab, bevacizumab 				
Slide 15	Examples Malignant disease Chronic myeloid leukaemia Non-small cell lung cancer Breast Cancer Renal cell cancer	of targeted Molecular Target Bcr-abl Mutant EGFR Her-2 VEGF	therapies Targeted therapy Imatinib Gefitinib Trastuzumab sunitinib		

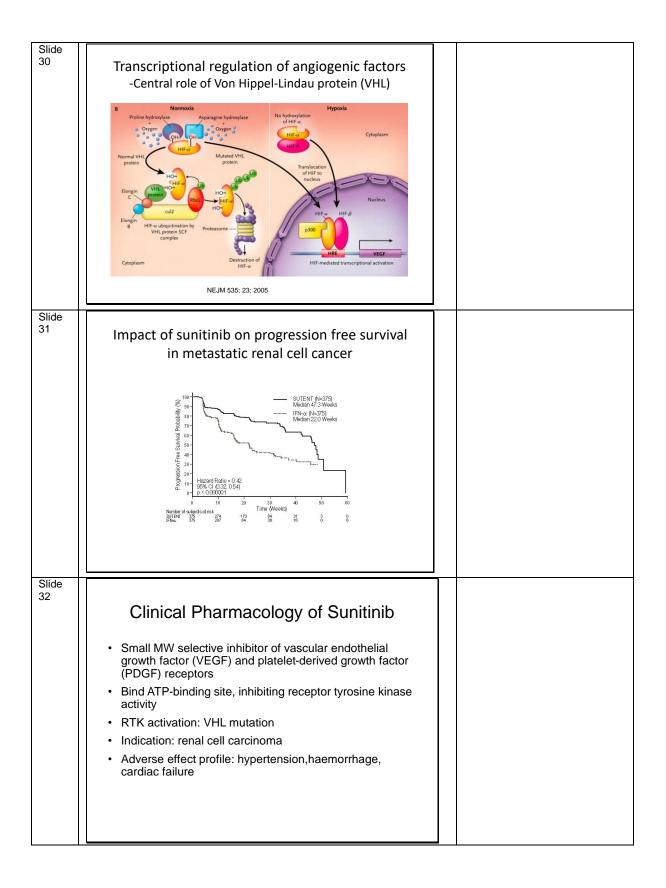
Slide 16	 Chronic Myeloid Leukaemia A form of leukaemia, about 200 new cases/yr in NZ Characteristic chromosomal translocation, the Philadephia chromosome Accumulation of myeloid leukaemia cells in blod and bone marrow Treatment Previously chemotherapy and immunotherapy Now targeted therapy 		
Slide 17	Chronic Myelogenous Leukaemia (CML) Acquisition of the Philadelphia Chromosome [t(9;22) translocation], abnormal fusion protein (<i>bcr-abl</i>) and self-sufficiency of growth signals.	-	
Slide 18	 Clinical pharmacology of imatinib (gleveec) Clinical Indications: Chronic Myelogenous Leukaemia (CML) Gastrointestinal Stromal tumours (GIST) Tyrosine Kinase activation CML: chromosomal translocation/unique fusion protein (bcrabl) GIST: point mutation activating c-kit Imatinib: Small MW inhibitor of bcr-abl and c-kit tyrosine kinases, that binds ATP-binding site thereby inhibiting tyrosine kinase activity Adverse effect profile: generally well tolerated 		











01:2		
Slide 33	 Summary Targeted therapies inhibit specific molecules required for oncogenic transformation of growth signal transduction pathways Vascular-targeting therapies interfere with tumour blood vessels Mechanism-related adverse effects relating to normal tissue expression of targets Individualisation of therapy by detecting target in tumour biopsies 	
Slide 34	 Case Presentation 55 yr old Asian female never smoker Hx: Two months worsening breathlessness and low back pain O/E: Left pleural effusion Investigations: CXR, pleural aspiration, staging CT scan, lymph node biopsy Diagnosis: Primary lung adenocarcinoma, EGFR exon 19 deletion mutation detected, stage IV pleural, lymph node and bone metastasis 	
Slide 35	Pharmacological mechanisms of resistance - brain metastases Before After radiotherapy The fore The f	

Slide			
36	Gefitinib – EGFR tyrosine kinase inhibitor drug treatment		
	Before After 3 months		
Slide		1	
37	Genetically mediated acquired resistance – secondary EGFR mutation		
	Progressive disease 1 yr after starting gefitinib		
	• EGFR T790M mutation detected in plasma and		
	liver samples		
	 Commenced 3rd generation EGFR TKI 		
	Presentation \rightarrow Gefitinib \rightarrow Progression after one year $\rightarrow 3^{rd}$ generation TKI \rightarrow response		
Slide 38			
50	Short answer question: example		
	For this patient, an oncologist recommended treatment with the targeted therapy drug gefitinib.		
	1. What is the mechanism of action of gefitinib?		
	2. How is selective toxicity achieved in cancer targeted therapy with gefitinib?		
	3. List two common Type A (augmented pharmacological effect) adverse drug reactions expected from gefitinib?		